


## **Open Display Fridge 1330L**

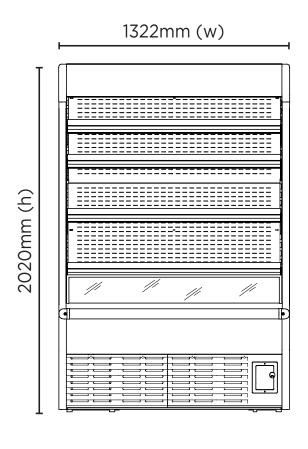
**Open Displays** 

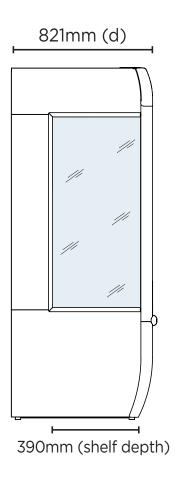




## **Open Display Fridge 1330L**

Open Displays





SPECIFICATI	ONS			DIMENS	SIONS
Model Part Number	Vision 120 3335274	Power Supply Power Plug	Single Phase 1 x 10A		External (mm)
Unit Weight	266kg	Plug Location	Rear, bottom right	Width	1322
Packaged Weight	276kg	Colour	White	Depth	821
Temperature Range	0°C to +10°C	Internal Light	LED	Height	2020
Max. Ambient Temp.	25°C	No. of Shelves per. Door	5		
Climate Class	3M1	incl. base	0		Internal
Energy Consumption	20.2kWh/24h	Shelf Type	Adjustable		(mm)
GEMS Star Rating	3 Stars	Shelves Dimensions	1230(w) x 390(d) mm	Width	1240
Refrigeration Capacity	2300W	Temp. Controller	Analogue		
Refrigerant	R507a	Air Curtain	Yes	Depth	595
Current	9.6A	Castors	Yes	Height	1300
Electrical Voltage	220-240V	Warranty	2 Years Parts & Labour		
Frequency	50Hz		Bromic Extra Care		Packaged (mm)
				Width	1470
				Depth	930
				Height	2220