

Modular Ice Machine (Head Only) Flake - 200kg/24h

Ice Machines



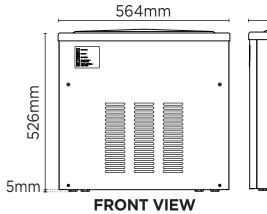


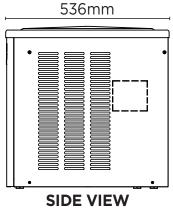




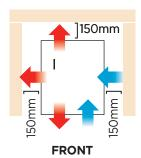
Modular Ice Machine (Head Only) Flake - 200kg/24h

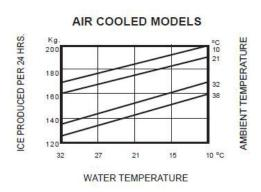
Ice Machines





BACK







SPECIFICATIONS				DIMENS	DIMENSIONS	
Model	IM200FM	Frequency	50Hz		External	
Part Number	3935203	Power Supply	Single Phase		(mm)	
Unit Weight	49kg	Plug Supplied	1 x 10A	Width	564	
Packaged Weight	54kg	Plug Location	Rear, bottom right	Depth	536	
Ambient Temperature	40°C	Water Consumption	6.5L/h	Height	526	
Energy Consumption	16kWh/24h	Maximum Daily Production	200kg/24h			
Refrigeration Capacity	700W	Ice Type	Flake		Packaged (mm)	
Refrigerant	R404a	Storage Bin Compatibility	SB129, SB178, SB243			
Current	4A	Warranty	3 Years Parts & 1 Year Labour	Width	630	
Electrical Voltage	220-240V		Bromic Extra Care	Depth	610	
External height excludes legs				Height	680	