

Self-Contained Ice Machine Flake - 120kg/24h - 60kg Capacity

Ice Machines



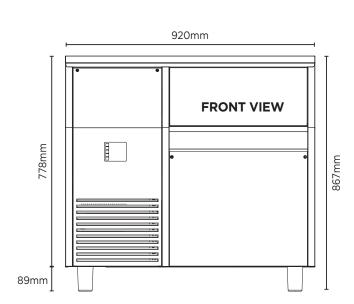


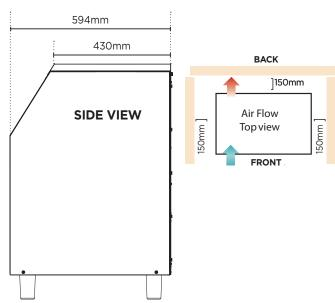




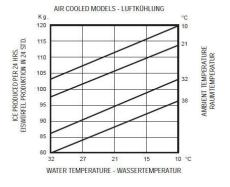
Self-Contained Ice Machine Flake - 120kg/24h - 60kg Capacity

Ice Machines









SPECIFICATIONS				DIMENSIONS	
Model	IM0120FSCW	Frequency	50Hz		External
Part Number	3935230	Power Supply	Single Phase		(mm)
Unit Weight	67kg	Plug Supplied	1 x 10A	Width	920
Packaged Weight	72kg	Plug Location	Rear, bottom right	Depth	594
Ambient Temperature	40°C	Water Consumption	4.2L/h	Height	778
Energy Consumption	11kWh/24h	Maximum Daily Production	120kg/24h		
Refrigeration Capacity	500W	Ice Type	Flake		Packaged
Refrigerant	R134a	Storage Bin Compatibility	60kg		(mm)
Current	3.2A	Warranty	3 Years Parts & 1 Year Labour	Width	980
Electrical Voltage	220-240V	,	Bromic Extra Care	Depth	650
External height excludes legs Production is based on kn/2/br at 10°C air & 10°C water				Height	960