


## Modular Ice Machine (Head Only) Flake - 120kg/24h

Ice Machines



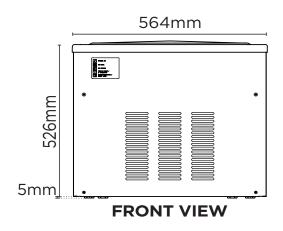


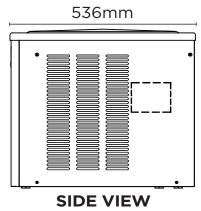




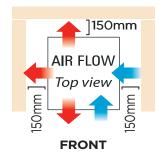
## Modular Ice Machine (Head Only) Flake - 120kg/24h

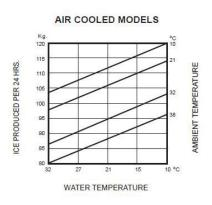
Ice Machines





## **BACK**







SPECIFICATIONS				DIMENS	DIMENSIONS	
Model	IM0120FM	Frequency	50Hz		External	
Part Number	3935202	Power Supply	Single Phase		(mm)	
Unit Weight	45kg	Plug Supplied	1 x 10A	Width	564	
Packaged Weight	50kg	Plug Location	Rear, bottom right	Depth	536	
Ambient Temperature	40°C	Water Consumption	4.6L/h	Height	526	

**Energy Consumption** 10kWh/24h Maximum Daily Production 120kg/24h Refrigeration Capacity 500W Flake Packaged Ice Type (mm) Refrigerant R134a Storage Bin Compatibility SB129, SB178, SB243 630 Current 3.2A Width 3 Years Parts & 1 Year Labour Warranty Electrical Voltage 220-240V Depth 610 Bromic Extra Care Height 680

External height excludes legs

Production is based on kg/24hr at 10°C air & 10°C water