



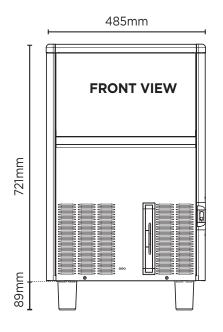


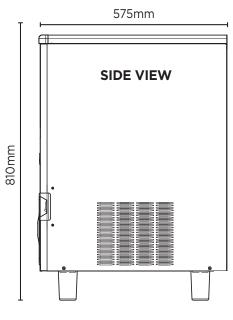


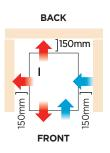


## Self-Contained Ice Machine Solid Cube - 31kg/24h - 17kg Cap

Ice Machines

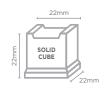












30				20
29				1
27	/			30
26	//			35
25				35
23				1
22			1	1
20				1
19	4			4
30	25	20	15	10 °C

SPECIFICATIONS					DIMENSIONS	
Model	IM0032SSC	Frequency	50Hz		External	
Part Number	3935135	Power Supply	Single Phase		(mm)	
Unit Weight	51kg	Plug Supplied	1 x 10A	Width	485	
Packaged Weight	56kg	Plug Location	Rear, bottom right	Depth	575	
Ambient Temperature	40°C	Water Consumption	3.75L/h	Height	721	
<b>Energy Consumption</b>	7.5kWh/24h	Maximum Daily Production	31kg/24h			
Refrigeration Capacity	380W	Ice Type	Solid Cube		Packaged	
Refrigerant	R134a	Ice Weight	20g		(mm)	
Current	2.2A	Storage Bin Capacity	17kg	Width	550	
Electrical Voltage	220-240V	Warranty	3 Years Parts & 1 Year Labour	Depth	640	
External height excludes leg Production is based on kg/2	ıs 4hr at 10°C air & 10°C water		Bromic Extra Care	Height	840	